Original scientific paper



UDC: 582.711.713(497.11) 634.23(497.11)

Host Preference of *Myzus cerasi* (Fabricius, 1775) to Half-sib Lines of *Prunus avium* L. from Six Populations Assessed in the Nursery Trial

Leopold Poljaković-Pajnik ^{1,*}, Milan Drekić ¹, Branislav Kovačević ¹, Milena Stanković-Neđić ², Srđan Stojnić ¹, Saša Orlović ¹

- ¹ University of Novi Sad, Institute of Lowland Forestry and Environment, Antona Čehova 13, 21000 Novi Sad, Serbia
- ² University of East Sarajevo, Faculty of Agriculture, Department for Forestry, Svetosavska 87, 75440 Vlasenica, Bosnia and Herzegovina
- * Corresponding author: Leopold Poljaković-Pajnik; E-mail: leopoldpp@uns.ac.rs

Abstract: Myzus cerasi Fabr. is a cosmopolitan species colonizing plants from families Cruciferae, Plantaginaceae, Rosaceae, Rubiaceae and Scrophulariaceae, as hosts. Myzus cerasi causes curling and distortion of the leaves by establishing large leaf nests colonies on top of shoots. It is very dangerous in nurseries and young plantations. We investigated host preference of Myzus cerasi to 49 half-sib lines of Prunus avium L. from six different populations based on the intensity of leaf damage. Populations of Prunus avium are Kalinovik, Višegrad, Milići, Ribnik, Prnjavor and Vlasenica, all from Bosnia and Herzegovina. According to the results of hierarchical analysis of variance, the effect of differences between examined wild cherry populations were not significant, while the main contribution to the total expected variance was found for half-sib lines within populations (45.6%) and for plants within lines (52.5%). Out of 49 examined half-sib lines there were eleven lines that had less than 20% of damaged leaves, while there were no lines that had no damage. However, out of 432 examined plants, 49 of them had no damage from examined pest (11.3%), while 149 of examined plants (34.5%) had less than 20% of damaged leaves. Only populations Kalinovik and Ribnik had no lines with less than 20% of damaged leaves, while in every population there were found plants that were not damaged by pest. Gained data suggest that every examined population could be an object of selection for the tolerance on the attack of Myzus cerasi. Also, genotypes with no or tolerable damage might be vegetatively propagated and used in breeding programs.

Keywords: Prunus avium L., Myzus cerasi Fabr., pest tolerance, populations.

1. Introduction

Based on regular monitoring of the occurrence and significance of harmful insects that occur spontaneously on different species of trees that are widely used in practice, many researchers have notified and investigated the trait of insects to differentiate or colonize different genotypes of the same species (Augustin at al. 1993; Augustin at al. 1993a; Drekić at al. 2009;

Drekić at al. 2009a; Poljakovic-Pajnik at al. 1999; Poljakovic-Pajnik at al. 2005; Poljakovic-Pajnik at al. 2011). The study of the preference of insects according to certain genotypes can enable us more successful selection of the most favorable genotypes of the investigated species for afforestation or for some other purpose. In our case, populations of wild cherries to that *Myzus cerasi* shows the lowest degree of preference would be favorable.

Myzus cerasi is a small to medium-sized aphid. Adults are shiny, very dark brown to black, with a sclerotized dorsum. Siphunculi and cauda are entirely black. The legs and antennae are yellow and black. Apterous summer virginoparae have a shiny black body, siphunculi and antennae. Cauda dusky to black, and tibiae yellow except tips (Blackman and Eastop, 1994).

Myzus cerasi lives in dense, ant-attended colonies at shoot tips of *Prunus* spp., especially *Prunus cerasus* and *Prunus avium*. *Myzus cerasi* causes curling and distortion of the leaves by establishing large leaf nests colonies on top of shoots. It is very dangerous in nurseries and young plantations in Serbia. During our research, we have recorded that the most numerous colonies of this species can count up to 500 individuals per leaf of *Prunus avium* (data not shown). We assume that those deformations are directly led to decreased physiological activity of leaves as it was found by Poljaković-Pajnik (2005) and Poljaković-Pajnik (2014) for aphid colonized leaves of numerous tree and shrub species.

Myzus cerasi is a cosmopolitan species colonizing plants from families *Cruciferae*, *Plantaginaceae*, *Rosaceae*, *Rubiaceae* and *Scrophulariaceae*, as hosts (Blackman and Eastop, 1984). *Myzus cerasi* occurs throughout Europe, the Middle East, and across Asia, from India and Pakistan to Siberia and the far eastern part of the Palearctic. It has been introduced more recently into Australia, New Zealand and North America (Blackman and Eastop, 1994). In Serbia it was found for the first time in 1980 (Simova-Tosic and Vuković, 1980).

This species is a pest in the fruit growing where it causes great damage to the cherries (McLaren et al. 2002). It is pest in forest nursery production and in young plantations of *Prunus avium* causing damages to young seedlings and trees causing curling and distortion of the leaves by establishing large leaf nests colonies on top of shoots. In urban areas, this is a common pest on the species *Prunus* sp. and their cultivars. It causes heavy curling of the leaves. In urban areas this aphid mostly affects the aesthetic appearance of the plants.

Wild cherry (*Prunus avium* L.) is a perennial woody angiosperm from the family *Rosaceae* (Russell, 2003). It has generally scattered distribution, although occasionally forms mixed stands with other broadleaved tree species (Santi et al. 1998). Wild cherry has a widespread distribution spanning from the Scandinavia to northern Africa, and western Eurasia to Ireland and Spain (De Rogatis et al. 2013). The species forms large continuum in the central and western Europe, whereas at southeastern limits (i.e. in Greece), *P. avium* appears in small isolated populations (Ganopoulos et al. 2011). In Bosnia and Herzegovina, wild cherry occurs mostly in the mesophilic forests of sessile oak and hornbeam, as well as forests of European beech, sycamore, common ash, etc. (Šilić, 2005).

Due to valuable timber, wild cheery has a great economic importance across Europe. Therefore, several countries developed intensive breeding programmes aimed to quality wood production, as well as conservation of species forest genetic resources (Jarni et al. 2012; Ducci et al. 2013). Studies conducted in the region, so far, were mainly focused on the variability of certain leaf functional traits in natural populations (e.g. Ballian et al. 2000; Ballian et al. 2012; Mratinić et al. 2012; Rakonjac et al. 2014; Popović and Kerkez, 2016), whereas researches conducted in progeny trials have been less represented (e.g. Orlović et al. 2014; Stanković Nedić et al. 2018).

Selection for pests and diseases resistance in forest tree species should represent the integral part of any breeding programme initial phase in order to prevent loses during later phases of wood production. Indeed, discussing the main selection criteria in wild cherry breeding programmes, Ducci et al. (2013) listed numerous pest and diseases, among which significant place took *Myzus cerasi*, which might hardly damage apical sector of the young branches.

2. Material and Methods

We investigated host preference of *Myzus cerasi* (Fabricius, 1775) to 49 half-sib lines of *Prunus avium* L., from six different populations from Bosnia and Herzegovina: Kalinovik, Višegrad, Milići, Ribnik, Prnjavor and Vlasenica (Table 1, Figure 1). The trial was established in the spring of 2016 (Figure 2), and the assessment of the damage from *Myzus cerasi* was performed on 21st May 2018. At the shoot of every plant total number of leaves and number of damaged leaves were counted and then the damaged leaves with pseudogals/total number of leaves ratio was calculated. This ratio at the level of plants within lines was transformed by arcsin transformation in order to meet normal distribution of frequencies, needed for further parametric statistics. Data at the level of plants within families was used for further analysis. Hierarchical analysis of variance was performed with populations as main effect, then lines within populations and residual effect. The significance of differences between population was tested by Tukeys' HSD Test. Also, the expected variances of examined sources of variation and their contribution to the total expected variation was calculated, based on results of hierarchical analysis of variance. All statistical procedures were performed by STATISTICA for Windows version 13 (TIBCO Software Inc. 2017).



Figure 1. Leaf nest on Prunus avium caused by Myzus cerasi Fabr.

Population	Longitude	Latitude	Altitude (m. a.s.l.)	Average annual air temperature (°C)	Average growth season air temperature (°C)	Sum of annual precipitation (mm)	Sum of growth season precipitation (mm)
Kalinovik	18°29'	43°31'	1100	7.8	13.4	1193	498
Višegrad	19°18'	43°48'	460	9.8	11.2	902	509
Milići	19°07'	44°10'	690	11.2	13.7	1048	599
Ribnik	16°51'	44°28'	480	11.3	17.9	1239	646
Prnjavor	17°39'	44°54'	230	10.1	16.6	1004	555
Vlasenica	18°54'	44°11'	634	9.4	13.6	1111	607

Table 1. Location and climate data for examined Prunus avium populations.

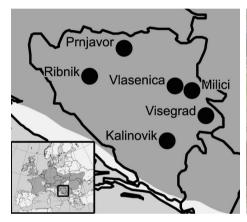




Figure 2. Location of examined populations of *Prunus avium*.

Figure 3. Established nursery trial with examined *Prunus avium* half-sib lines.

3. Results and Discussion

According to the presented results of hierarchical analysis of variance for percentage of damaged leaves, there were no significant effect of differences between populations, but there was very significant effect on lines within populations on variation of percentage of damaged leaves (Table 2). While contribution of populations was just 1.5%, the contribution of lines within populations was 45.6% (Figure 4), suggesting considerable variability within population and that genetic basis for tolerance on *Myzus cerasi* should be searched among lines within populations, rather than between populations themselves.

Although the effect of populations on variation of percentage of leaves damaged by *Myzus cerasi* was not significant, the results of Tukeys' HSD test suggest significant differences between populations and the fact that considerable variation within populations significantly disturb more precise assessment of differences between populations (Figure 5). The most severe damage suffered lines were those from populations Kalinovik and Ribnik (33.9% and 28.0% of damaged leaves, respectively), while the most tolerant were lines from the population Višegrad (13.55%) (Table 3). Only populations Kalinovik and Ribnik had no lines with less than 20% of damaged leaves (data not shown). So, although the results of analysis of variance suggest low effect of populations, the differences between populations are considerable and deserve further attention.

Source of variation	Degree of freedom	Sum of squares	Mean square	F-test
Populations	5	5503.78	1100.76	1.294
Lines within populations	43	36590.90	850.95	8.348**
Residual	383	39043.22	101.94	
Total	431	81137.89		

Table 2. Results of hierarchical analysis of variance of percentage of damaged leaves for examined populations of *Prunus avium*.

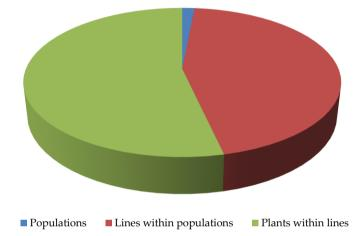


Figure 4. Contribution of examined sources of variation to the total expected variance of percentage of leaves damaged by *Myzus cerasi* for examined *Prunus avium* populations.

In accordance to these results are also data about percentage of plants with no damaged leaves and with less than 20% of damaged leaves. While population Kalinovik achieved less than 20% of plants per line with less than 20% of damaged leaves, population Višegrad had 69.2% of such plants per line, and 14.5% of plants with no damage per line. Almost 24.7% of plants with no damaged leaves per line were found in population Prnjavor (Table 3).

There were no lines without any damaged leave, but in population Višegrad all lines had at least one plant that had no damaged leaves. Also, there were eleven lines in total in which all plants had less than 20% of damaged leaves. In all examined populations there were found some plants that had no damages caused by *Myzus cerasi*. Out of 432 examined plants in total, there were 49 plants (11.3%) with no leaves damaged by *Myzus cerasi*, and 149 plants (34.5%) with less than 20% of damaged leaves.

Although Ducci et al. (2013) describe examples of monoclonal wild cherry stands, study of Poljakovic at al. (1999) on poplar clones strongly suggest importance of multiclonal plantations for preservation of tolerance to and avoidance of the threat of insects and diseases. Considerable influence of lines within operations factor in our study support selection of trees that gave offspring less attractive for colonization of *Myzus cerasi* for further afforestation. On the other hand, the lines according to which the *Myzus cerasi* shows a higher degree of predilection can be used as a bait plants for more efficient pest control in nurseries and plantations. This is in line with the basic principles of integral forest protection and biodiversity preservation.

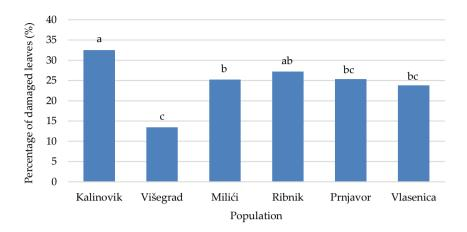


Figure 5. Tukeys' HSD test for percentage of damaged leaves for examined populations of *Prunus avium*.

Table 3. Data for examined populations of *Prunus avium* according to presence of plants with no damage or with less than 20% of damaged leaves.

Population	Percentage of plants with no damaged leaves	Percentage of plants with less than 20% of damaged leaves	Number of lines with no plants with no damaged leaves	Number of lines with no plants with less than 20% of damaged leaves
Kalinovik	4.69	16.66	6 of 10	3 of 10
Višegrad	14.54	69.72	0 of 3	0 of 3
Milići	9.44	32.04	6 of 9	3 of 9
Ribnik	4.20	24.59	6 of 9	3 of 9
Prnjavor	24.69	41.25	4 of 8	2 of 8
Vlasenica	11.17	39.70	7 of 10	2 of 10
Total	11.45	37.33	29 of 49	13 of 49

4. Conclusion

According to the presented data it could be concluded that every examined population could be an object of selection for the tolerance to the attack of *Myzus cerasi*. However, although the significant variability was found between lines within populations and plants within lines, there are considerable differences between examined populations in their tolerance to *Myzus cerasi*. Therefore, some populations could be utilized as the basis for the genetic improvement to the tolerance to *Myzus cerasi*. In that sense, populations and trees within them could be considered as a source for generative production of planting material, while selected genotypes with no or tolerable damage might be vegetatively propagated and used in further breeding initiatives.

Acknowledgements

This paper was realized as a part of the project "Biosensing Technologies and Global System for Long-Term Research and Integrated Management of Ecosystems" (III43002) financed by the Ministry of Education, Science and Technical Development of the Republic of Serbia within the framework of integrated and interdisciplinary research for the period 2011-2019.

5. References

- Augustin, S., Courtin, C., Delplanque, A. (1993): Poplar clones effect on development, mortality and fecundity of *Chrysomela (Melasoma) populi* L. and *Chrysomela tremulae* F. (Col. Chrysomelidae). J. Appl. Ent. 116: 39-49.
- Augustin, S., Courtin, C., Delplanque, A. (1993a): Preferences of *Chrysomela (Melasoma)* populi L. and *Chrysomela tremulae* F. (Col. Chrysomelidae) for *Leuce* section poplar clones. J. Appl. Ent. 115: 370-378.
- Ballian, D. (2000): Početna istraživanja varijabilnosti morfoloških svojstava sjemena divlje trešnje (*Prunus avium* L.). Šumarski list 5-6: 271-278.
- Ballian, D., Bogunić, F., Čabaravdić, A., Pekeč, S., Franjić, J. (2012): Population differentiation in the wild cherry (*Prunus avium* L.) in Bosnia and Herzegovina. Periodicum biologorum 114: 43-54.
- Blackman, R.L., Eastop V.F. (1985): Aphids on the Worlds Crops. An Identification Guide. J. Wiley & Sons: VII + 466 pp.
- 6. Blackman, R.L., Eastop V.F. (1994): Aphids on the Worlds Trees. An Identification and Information Guide. CAB International.
- De Rogatis, A., Ferrazzini, D., Ducci, F., Guerri, S., Carnevale, S., Belletti, P. (2013): Genetic variation in Italian wild cherry (*Prunus avium* L.) as characterized by nSSR markers. Forestry 86: 391-400.
- Drekić M., Orlović S., Kovačević B., Poljaković-Pajnik L., Vasić V. (2009): Feeding Preference Of *Phyllodecta vitellinae* (Coleoptera: Chrysomelidae) in Black Poplar Clones. International Conference "Forestry in achieving millennium goals, Held of the 50th anniversary of foundation of Institute of Lowland Forestry and Environment, Proceedings, pp. 431 -435, November 13-15, Novi Sad, Serbia.
- Drekić, M., Kovačević, B., Poljaković Pajnik, L., Pap, P., Marković, M., Vasić, V. (2009a): Proučavanje stepena preferencije malog topolinog staklokrilca i jovinog surlaša prema klonovima crnih topola, Topola/Poplar 183/184: 87-93.
- Ducci, F., De Cuyper, B., De Rogatis, A., Dufour, J., Santi, F. (2013): Chapter 10: Wild cherry Breeding (*Prunus avium L.*). In: Pâques, L.E. (Ed). Forest tree breeding across Europe - Species breeding monograph, Current State of the art. Managing Forest Ecosystems 25. Springer Science+Business media Dordrecht: 463-511.
- Ganopoulos, I., Aravanopoulos, F.A., Argiriou, A., Kalivas, A., Tsaftaris, A. (2011): Is the genetic diversity of small scattered forest tree populations at the southern limits of their range more prone to stochastic events? A wild cherry case study by microsatellite-based markers. Tree genetics and genomes 7: 1299-1313.
- 12. Jarni, K., De Cuyper, B., Brus, R. (2012): Genetic variability of wild cherry (*Prunus avium* L.) seed stands in Slovenia as revealed by nuclear microsatellite loci. PLoS ONE 7(7): e41231.
- McLaren G.F., Fraser J.A. (2002): Autumn and spring control of black cherry aphid on sweet cherry in Central Otago. New Zealand Plant Protection 55: 347-353.
- 14. Mratinić, E., Fotirić Akšic, M., Jovković, R. (2012): Analysis of wild sweet cherry (*Prunus avium* L.) germplasm diversity in south-east Serbia. Genetika 44: 259-268.

- Orlović, S., Stojnić, S., Pilipović, A., Pekeč, S., Mataruga, M., Cvjetković, B., Miljković, D. (2014): Variation in leaf photosynthetic traits of wild cherry (*Prunus avium* L.) families in a nursery trial. Šumarski list 7-8: 381-386.
- Poljaković Pajnik L., Drekić M. (2011): Istraživanje predilekcije *Phyllonorycter robiniae* Clemens i *Parectopa robiniella* Clemens na ishranu lišćem različitih klonova bagrema, Topola/Poplar 187/188: 137-144.
- Poljaković-Pajnik, L. (2005): Biljne naši (Aphididae, Homoptera) na topolama. Magistarski rad, Univerzitet u Novom Sadu Poljoprivredni fakultet, Novi Sad, str. 1-119.
- Poljaković-Pajnik, L. (2015): Diverzitet biljnih vašiju drveća i žbunja, Univerzitet u Beogradu Poljoprivredni fakultet, Beograd, str. 1-197.
- Poljaković-Pajnik, L., Drekić, M., Kovačević, B., Vasić, V., Avramović, G. (2005): Istraživanje predilekcije *Leucoptera sinuella* Rtti. (Lepidoptera: Leucopteridae) na ishranu lišćem različitih klonova crnih topola. Topola/Poplar 175/176: 39-48.
- Poljaković-Pajnik, L., Orlović, S., Jodal, I. (1999): Istraživanje predilekcije *Chrysomela populi* L. (Col. *Chrysomelidae*) na ishranu lišćem nekih klonova crnih topola. Topola/Poplar 163/164: 41-46.
- Popović, V., Kerkez, I. (2016): Varijabilnost populacija divlje trešnje (*Prunus avium* L.) u Srbiji prema morfološkim svojstvima listova. Šumarski list 7-8: 347-355.
- Rakonjac, V., Mratinic, E., Jovkovic, R., Akšic, M.F. (2014): Analysis of morphological variability in wild cherry (*Prunus avium* L.) genetic resources from central Serbia. Journal of Agricultural Science and Technology 16: 151-162.
- Russell, K. (2003): EUFORGEN Technical guidelines for genetic conservation and use for wild cherry (*Prunus avium*). International Plant Genetic Resources Institute, Rome, Italy. p. 6.
- 24. Santi, F., Muranty, H., Dufour, J., Pâques, L.E. (1998): Genetic parameters and selection in a multisite wild cherry clonal test. Silvae Genetica 47: 61-67.
- Šilić, Č. (2005): Atlas dendroflore (drveće i grmlje) Bosne i Hercegovine. Matica Hrvatska Čitluk: 202.
- Simova-Tosic, D., Vukovic, M. (1980): Studies on the genus *Aphidoletes* Kieffer (Diptera, Cecidomyiidae). Acta Entomologica Jugoslavica 16: 63-67.
- Stanković-Neđić, M., Stojnić, S., Orlović, S., Čolić, H., Petrović, D., Isajev, V. (2018): Varijabilnost klijavosti sjemena i morfoloških osobina sadnica divlje trešnje porijeklom iz Republike Srpske (BiH). Topola/Poplar 201/202: 213-225.
- TIBCO, Software Inc. (2017): Statistica (data analysis software system), version 13. <u>http://statistica.io</u>.